Full automated polarimeter Fullauto StrainEye LSM-9100W/WS

Luceo Co., Ltd.



May.27, 2019

Contents

Company profile/Products

Polarization

(what is Polarization/ Cross-parallel nicol/Retardation ?)

Measurement method

About LSM-9100W/WS

- Features
- Applications


Company profile

- In 1966, when liquid crystals did not exist, we took notice of polarizing plates, an optical element, and began our in-house R&D, production and sales.
- Using proprietary technologies, we manufacture our own brand of polarizing plate, optical element of wave plate, optical unit and optical inspection equipment, and sell it to domestic as well as around the world.





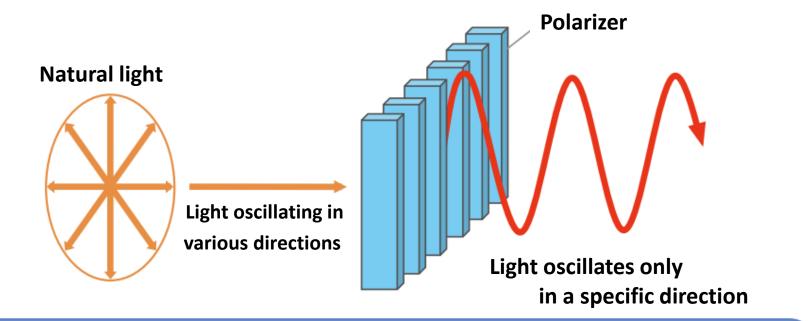
Product



Polariscopes

Polarization

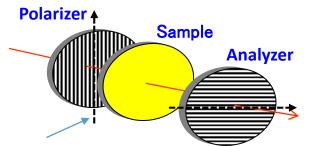
Light oscillates only in a specific direction




Controlling light creates a new technology.

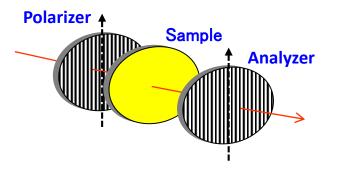
LUCEO offers optical related products.


Cross nicol • Parallel nicol



Polarized transmission axis



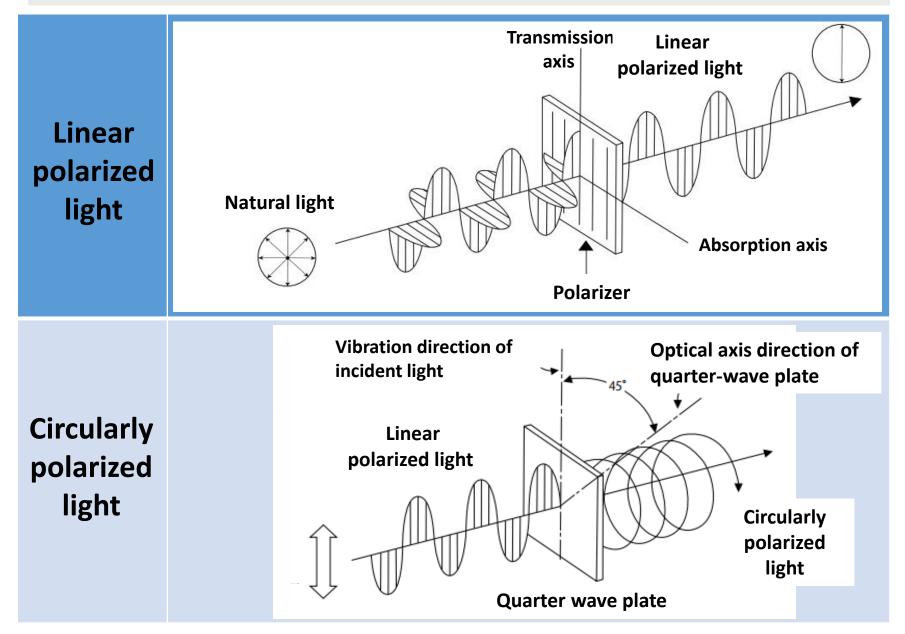




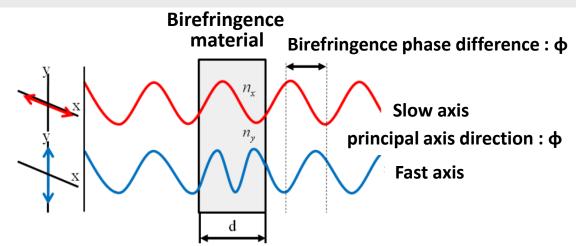
Cross nicol (Polarized transmission axis Cross)

Parallel nicol (Polarized transmission axis Parallel)

Linear polarized light • Circularly polarized light



Retardation/principal axis direction



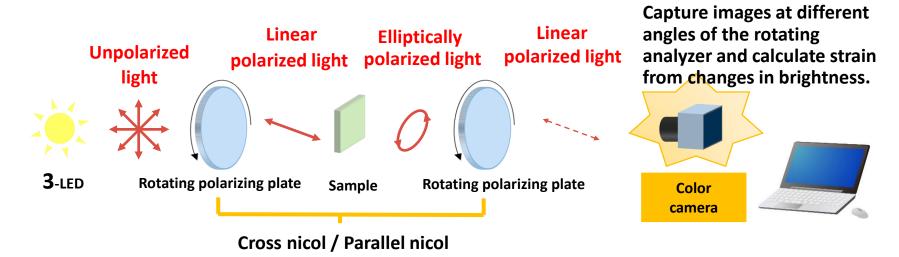
The polarization state of light propagating toward the z-axial direction is determined by the amplitude and the phase difference that are composed by x-component and y-component of a oscillation vector which are mutually orthogonal each other in the plane perpendicular to z-axial. When light passes through a birefringent object, a birefringent retardation n_{x-y} is generated. Birefringence is expressed by the following equation, where n_x is the refractive index of the x-axis and n_y is the refractive index of the y-axis.

$$n_{x-y} = n_x - n_y$$

The upper figure shows the process of generating the phase difference of birefringence. The axis with the highest or lowest refractive index is called the direction of the principal axis. Also, the axis with the lowest refractive index is called the fast axis because the light travels fast, and the axis with the highest refractive index is called the slow axis. Here, the relationship between the birefringence phase difference (retardation) that occurs when passing through the birefringent material, the thickness d of the material, and the birefringence of the material is expressed by the following equation.

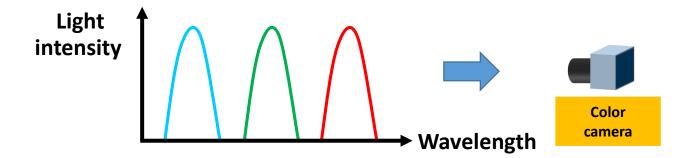
$$\Delta = \frac{2\pi}{\lambda} (n_x - n_y) d$$

Measurement method

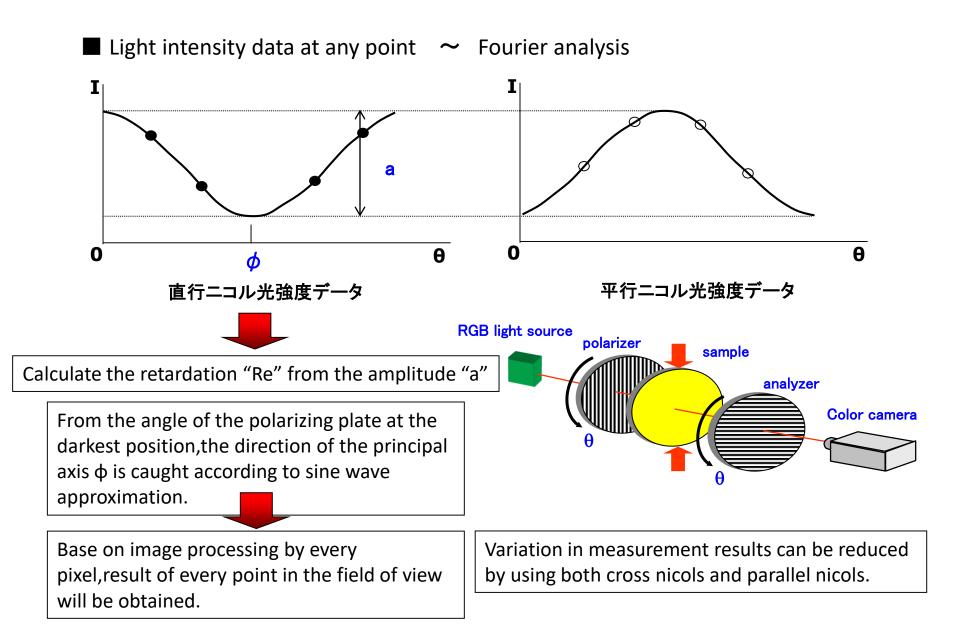


"RGB linear polarization method"


- Use RGB LED (460/525/630 nm) as light sources
- 3 wavelengths images are taken at the same time.




Measurement method



Fullauto StrainEye LSM-9100W/WS










Fullauto StrainEye LSM-9100W/WS

- LSM-9100W / WS is a device that non-destructively measures the internal stress of plastic products with large strain (internal stress) nondestructively in the retardation range of 0 to 3,000 nm.
- LSM-9100 Product family
 LSM-9000W Suitable of bigger samples (\$\phi\$150mm)
 LSM-9100WS 6x zoom lens for measurements on smaller samples






Fullauto StrainEye LSM-9100W/WS

Contents	LSM-9100W	LSM-9100WS
Outer		
Outer dimension (Body)	W300×D353×H540mm	W300×D353×H580mm
Weight (Body)	22kg	24kg
Sample Available Height	0 ~ 160mm	0 ~ 115mm
Inspection method	RGB linear polarization method	\leftarrow
Set wavelength	420~680nm	\leftarrow
Retardation Range	0~3000nm	\leftarrow
Repeat Accuracy	Single wavelength σ<1nm Three wavelength σ<3nm	\leftarrow
Measurement area	Φ150mm	60 × 60mm ~ 10 × 10mm

Polarimeter

- In glass and plastic products, internal residual stress remains in the form of strain when they are heated and formed in the manufacturing process.
- Products with strain have poor optical properties and are fragile.
- A polarimeter is an instrument that observes/measures the strain quantitatively.

Strain is observed by the differences in color



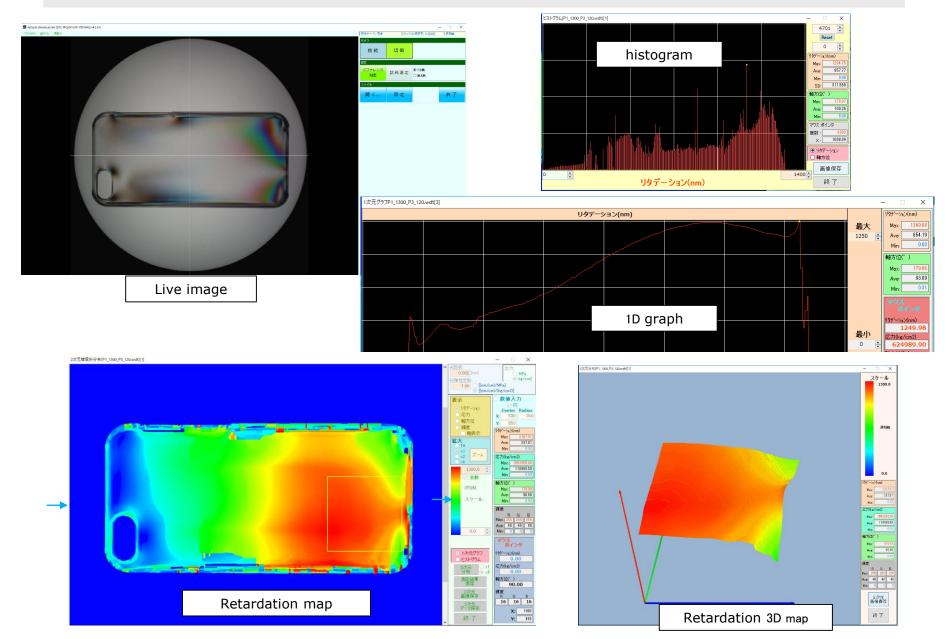
(Sensitive Color method)

Difference with other measurement principles

	Sensitive color	Senarmont	Rotating analyzer	RGB linear polarization
Classification	Visually	Semi-automatic one- point measurement	Automatic two-dimensional measurement	Automatic two-dimensional measurement
Items	LSM-4300LE	LSM-7000LE	LSM-9000LE/S	LSM-9100W/WS
Measurement item	Retardation Determination of compression and tension	Retardation principal axis direction	Retardation principal axis direction	Retardation principal axis direction
Retardation measurement resolution	10nm	1.5nm	1nm	3nm
merit	Determined visually from color	Quantitative measurement	High precision measurement of small strain	Measures large strain up to 3000 nm
Demerit	Requires comparison with standard	It takes time to measure. Not 2D measurement.	Unable to measure strain of 130 nm or more	Lower measurement accuracy in low strain (about 0 to 5 nm)
Measurement example				

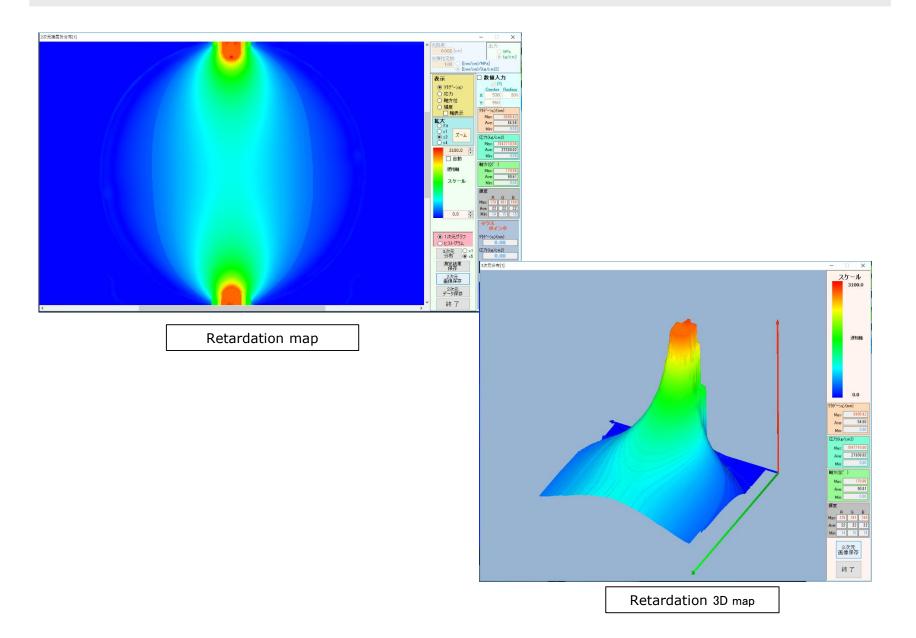
Application1 LSM-9100W smartphone cover

Max1250nm



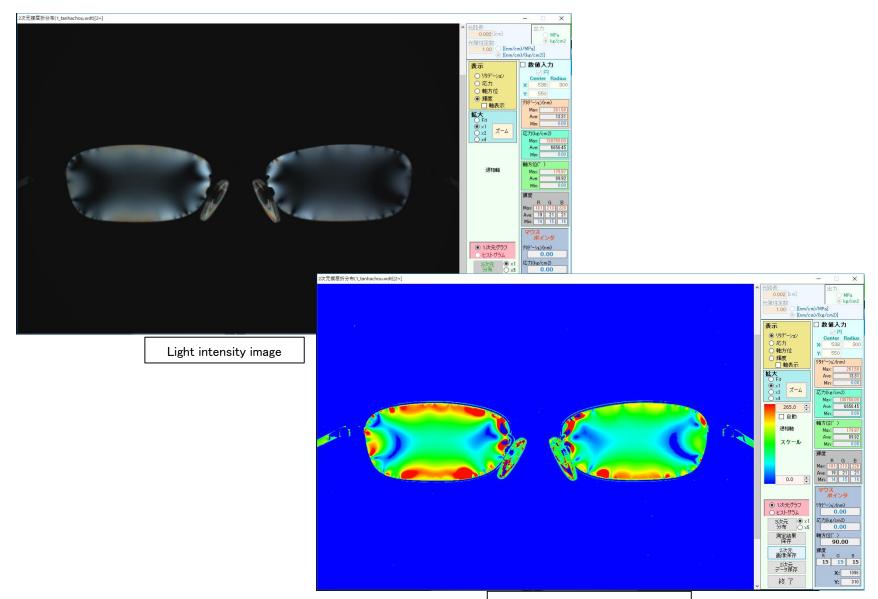
Application2 LSM-9100W Plastic disc compression

Max3068nm



Application3 LSM-9100W Glasses

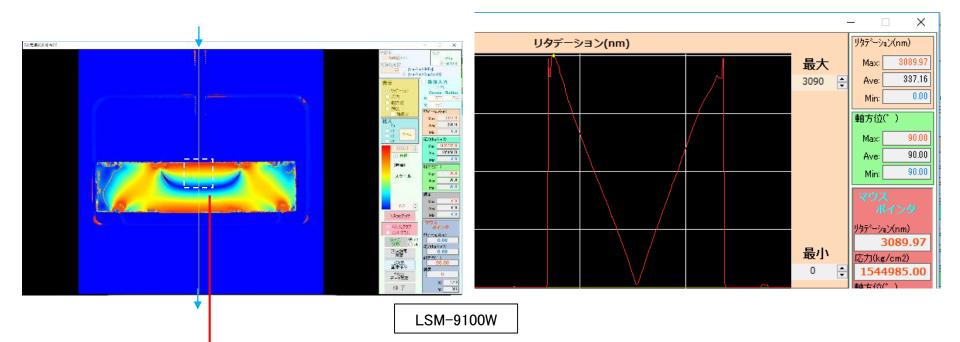
Max250nm

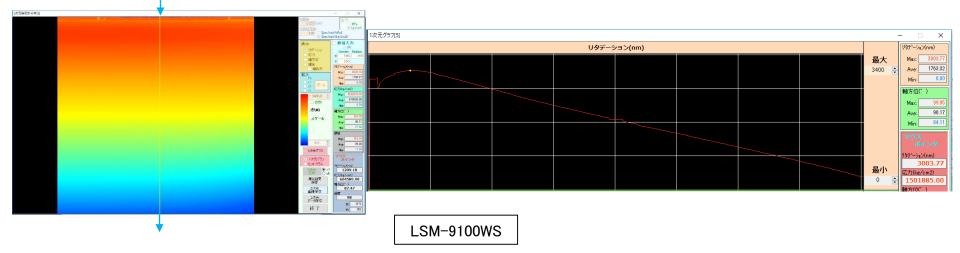


Retardation map

Application4 LSM-9100W/WS Beam bending

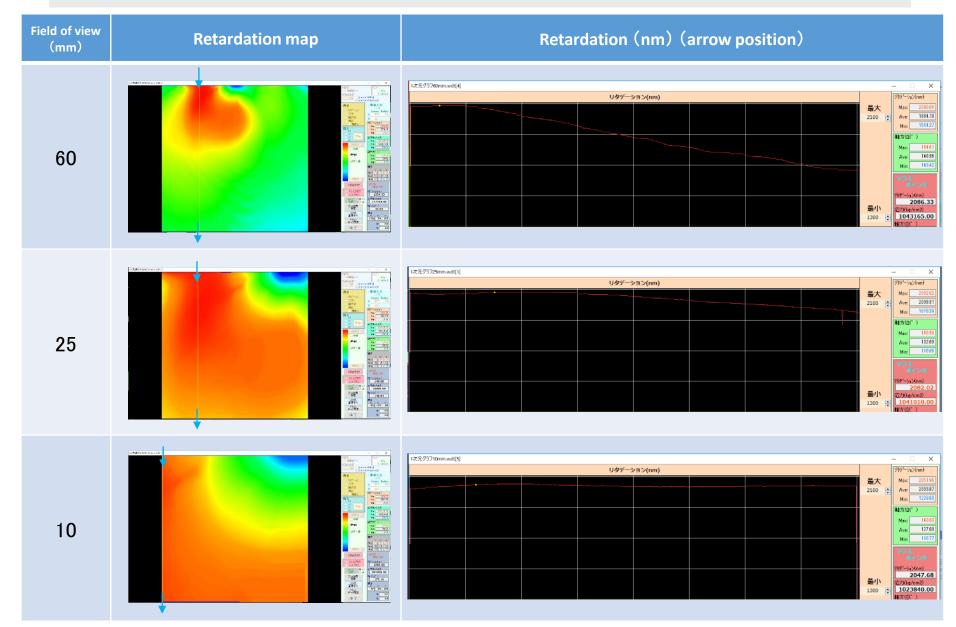
Max3090nm





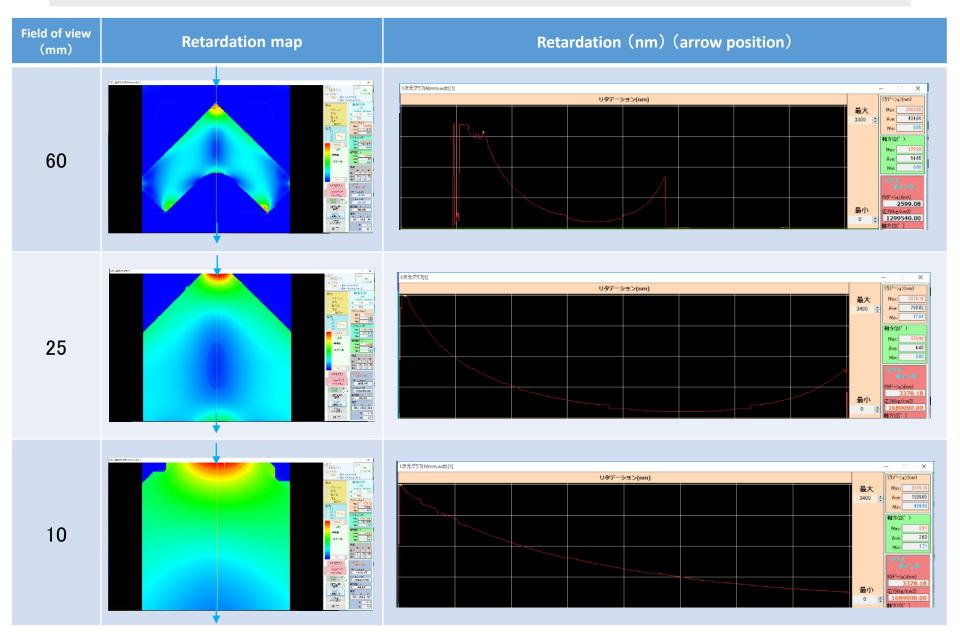
Application5 LSM-9100WS CD case

Max2086nm



Application6 LSM-9100WS Plastic bracket compression

Max3378nm



Application7 LSM-9001LE/S Glass

